

VGS-WHT-81153

SPECIFICATION DATA SHEET

PRODUCT DETAILS

Manufacturer :	Jaquar	Туре:	Wall Hung-Bidet Ceramic - Vitreous China		
Range :	Vignette	Material:			
Colour:	White	BOM doc.NO.	JSW/06/2019/0178		
	Tan hole dia 35 Ø+2 -1mm				

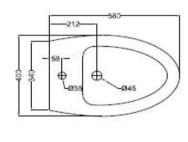
Technical Details: Tap hole dia. 35 Ø+2 -1mm
ID of waste outlet hole 45 Ø+2 -3 mm

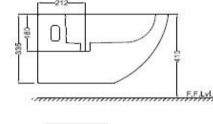
ARTICLE NAME: BIDET

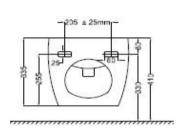




TECHNICAL DIMENSIONS







TOP VIEW

SIDE VIEW

BACK VIEW

ALL DIMENSIONS ARE IN MM. (TOLERANCE ± 5 MM)

PRODUCT	DIMENSIONS		USP					
/idth (mm)	Height (mm)	Net weight (kg)	With over flow hole and anti germ glaze					
580	335	28	with over now note and anti-germ glaze					
ACCESSORIES PROVIDED								
Overflo	w hole cap		ZPS-WHT-9012B					
Sid	le cap		ZPS-WHT-SCO1					
Ra	g bolt		ZPS-MST-RB07					
/i	dth (mm) 580 Overflor Sid		dth (mm) Height (mm) Net weight (kg) 580 335 28 ACCESSORIES Overflow hole cap Side cap					

CARE AND CLEANING GUIDELINES

- * Vitreous china sanitary ware products are fragile in nature and need to be handled with care (to avoid personal injury) at all times during its storage, handling, installation and use thereafter.
- $\bigstar \ \ \text{The product is heavy and it is recommended that two persons hold it while it is being fixed.}$
- \bigstar Carefully inspect the new product for damage before installation.
- ★ Risk of product damage. Over tightening may cause breakage or chipping of vitreous china.
- \bigstar Risk of external leakage. Do not lift or rock the bowl after placement.
- \bigstar Always test your cleaning solution on an inconspicuous area on the product before applying it to the entire surface.
- \bigstar Do not allow cleaners to sit or soak on the product.
- ★ Use a soft, dampened sponge or cloth to clean. Never use abrasive material like a bristle brush or scouring pad.
- ★ Wipe surfaces clean and rinse completely with water immediately after applying cleaners.
- ★ Clean Chrome, stainless steel surfaces once a week. Do not use cleaners containing chloride on chrome, stainless steel. If used, rinse the surface immediately to prevent corrosion.
- ★ Wherever chrome plating is used on the products, use only warm water to clean and then dry with a soft cloth.

CERTIFICATION

PACKAGING DETAIL				LOADING PALLET DETAIL				
Length (mm)	Width (mm)	Height (mm)	Gross Weight(kg)	Length (mm)	Width (mm)	Height (mm)	no of pieces	on pallet
590	440	470	33.25	1140	1140	2285	16	
J.								
Prepared By		Controlled By		Verified By		Approved By		
Designer		Quality control		Product Manager		Sanitaryware Head		
Date								
Revision/Version	1			Plotter Updated on	Month	09-Jul	Year	2018